Docket Number:	17-IEPR-05
	Transportation Energy Demand Forecast
TN #:	220048
<b>Document Title:</b>	Impact of an HF Ban on Southern California Transportation Fuels Supply
<b>Description:</b>	7.6.2017: Presentation by Dave Hackett of Stillwater Associates
Filer:	Raquel Kravitz
Organization:	Stillwater Associates LLC
<b>Submitter Role:</b>	Public
<b>Submission Date:</b>	7/5/2017 3:11:54 PM
<b>Docketed Date:</b>	7/5/2017



# Impact of an HF Ban on Southern California Transportation Fuels Supply

prepared by

Stillwater Associates, LLC

Irvine, California, USA



### Agenda



#### Stillwater Associates LLC

#### 1. Key Points

- 2. Regional supply and demand overview
- 3. Why is alkylation important?
- 4. Base year supply/demand balances
- 5. Replacement of current HF Alkylation units
- 6. Modified operations without alkylation
- 7. Shutdown of impacted refineries
- 8. Summary



### **Key Points**

- Alkylation is an important refining process. CARBOB cannot be produced by SoCal refineries without alkylate
- 2. Should HF be banned, it appears unlikely that impacted refiners would replace current process units, due to the high cost
- 3. The impacted refineries are unlikely to be viable without alkylation
- Should the impacted refineries cease operations, 25% of regional demand would have to be imported
- 5. With only three fuels refiners left in SoCal, the market will have less competition
- 6. Offshore refiners will produce the products and ship them half way around the world to the California market
- 7. As a result, average spot prices could rise 25 cpg or more, and ultimately the California consumer would pay the price



### Agenda



- 1. Key Points
- 2. Regional supply and demand overview
- 3. Why is alkylation important?
- 4. Base year supply/demand balances
- 5. Replacement of current HF Alkylation units
- 6. Modified operations without alkylation
- 7. Shutdown of impacted refineries
- 8. Summary

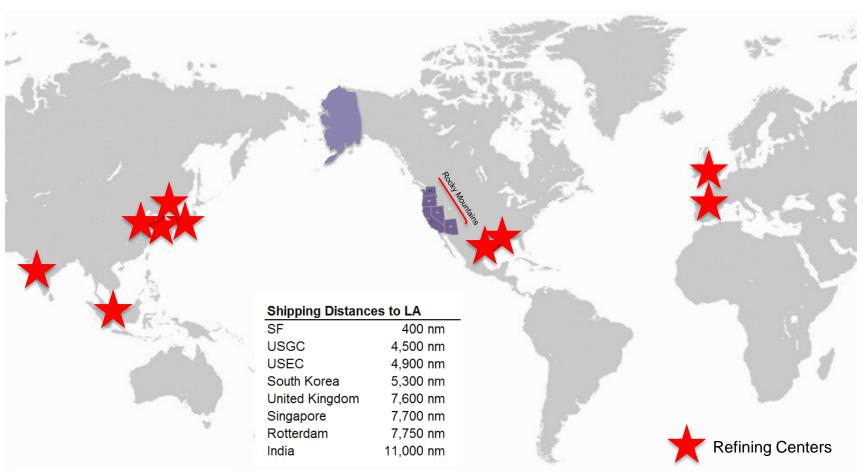
### PADD 5 & SoCal market description

- The Petroleum Administration for Defense District (PADD) 5 is comprised of Arizona, California, Nevada, Oregon, Washington Alaska and Hawaii
- PADD 5 is comprised of three supply regions characterized by a concentration of refineries, including SoCal, Northern California and the Pacific Northwest
- 3. Generally, production from the PNW and NoCal regions supplement production in SoCal
- 4. The gasoline producing refineries in California are highly sophisticated full conversion facilities
- 5. California refiners have made sizable investments to convert California crude into clean transportation fuels, while complying with stringent California environmental standards

### Bounded by the Pacific and Rocky Mountains...



Stillwater Associates LLC

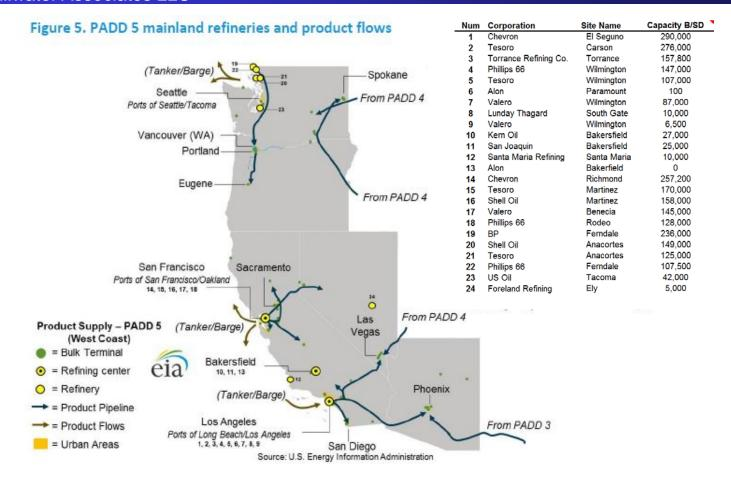


Source: Stillwater analysis



### PADD 5's refining centers are not interconnected

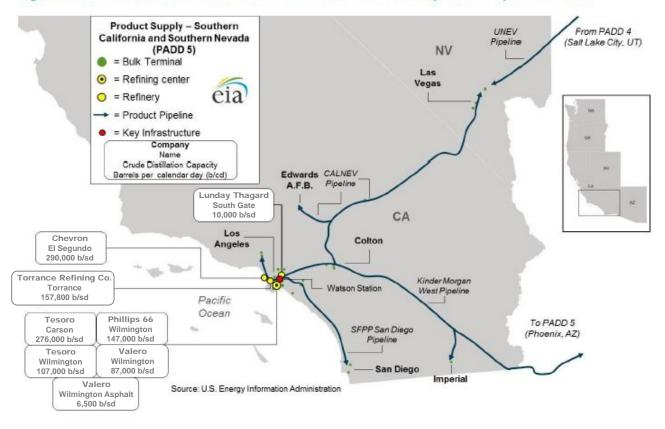




### The SoCal supply region has 6 fuels refineries...



Figure 9. Southern California and Southern Nevada refineries and petroleum product flows



### CA product specs are the most stringent in the world...

#### Stillwater Associates LLC

- 1. The table below shows several gasoline standards with key properties
- 2. California's low olefin, benzene, aromatics and distillation characteristics are difficult to meet by refineries that are not designed to produce the CARB specification
- 3. California also has unique diesel specifications that exceed the quality of diesel across much of the world

Selected Gasoline Properties	Summer RVP	Ethanol	Oxygenate	Sulfur Content	Olefins	Benzene (1)	Aromatics	Regular Grade Octane	Distil	lation
	psi	vol%	type	ppmw	vol%	vol%	Vol%	(R+M)/2	т(° <b>F)@50</b> %	т(° <b>F)@90</b> %
CARB Gasoline (flat spec)	6.9	10.0%	ethanol only	10	6.0%	0.6%	25.0%	87	213	305
US Conventional (2015 average)	9.13	9.5%	ethanol only	30	na	0.6%	21.3%	87	na	na
Euro V	8.7	allowed	alcohols & ethers	10	18.0%	1.0%	35.0%	90	na	na
China V	9.5		MTBE & ethanol	10	25.0%	1.0%	40.0%	84	na	na
India Bharat IV	8.7	     	ethanol	50	21.0%	1.0%	35.0%	86	na	na
(1) US requires an annual averag	e of 0.62%	6 by suppl	ier	L			Ll			l

Source: Stillwater research



### Due to its isolation, PADD 5 is exposed to product shortages

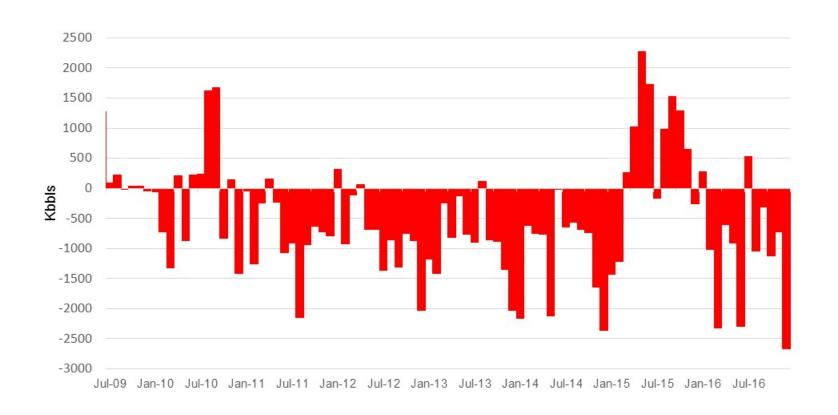
- 1. When a product like gasoline has more demand than can be locally supplied, it is deemed "short"
  - a. When "short" the price needs to be high enough to attract product from other areas to fulfill the short position
  - b. Depending on the magnitude of the "short", the most attractive product available may be exhausted causing product from more distant and costlier sources to fulfill the "short"
- 2. California's unique gasoline and diesel specifications limit the potential sources of gasoline and diesel
  - a. The refineries in the world that can produce a CARB spec gasoline are limited
- 3. We have seen an example of the difficulty of supplying the "short" in California when the Torrance refinery was down for an extended period



### PADD V Net Gasoline Imports (KB/month)



Stillwater Associates LLC



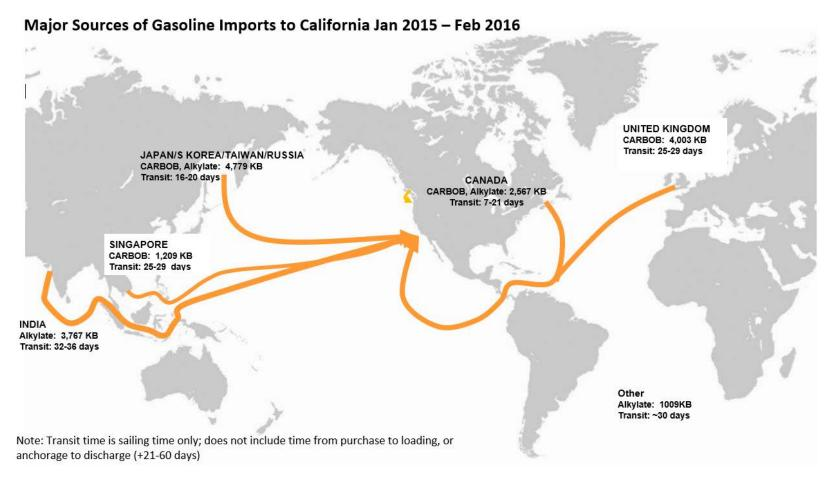
Source Stillwater analysis, EIA data



### Where have imports to SoCal come from?



Stillwater Associates LLC



Source: Stillwater analysis

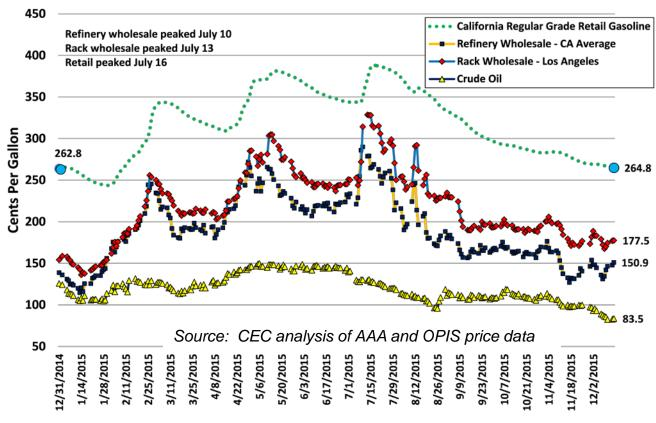


### The gasoline market reacts to unplanned changes in supply



Stillwater Associates LLC

#### California Gasoline Price Changes Retail, Rack and Refinery Wholesale





### Agenda

#### $\sim$

- 1. Key Points
- 2. Regional supply and demand overview
- 3. Why is alkylation important?
- 4. Base year supply/demand balances
- 5. Replacement of current HF Alkylation units
- 6. Modified operations without alkylation
- 7. Shutdown of impacted refineries
- 8. Summary

### First, a little organic chemistry...



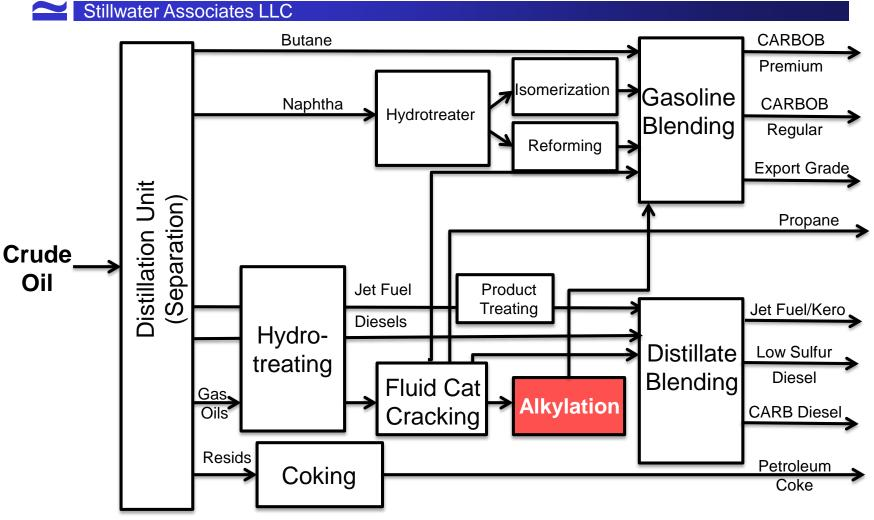
Hydrocarbon	Carbon Count	Use
Methane	1	Natural Gas
Ethane	2	Natural Gas/Chemicals
Propane	3	Heating
Propylene	3	Alkylation Feedstock
Butane	4	Gasoline/Heating
Butylene	4	Alkylation Feedstock
Pentane	5	Gasoline
Hexane	6	Gasoline
Octane	8	Gasoline



### Fuels are defined by the size of their molecules

Fuel	Carbon Count Range
Natural Gas	C1 & C2
Liquified Petroleum Gas (LPG)	C3 & C4
Gasoline	C4 - C10
Jet Fuel & Kerosene	C11 - C15
Diesel & Heating Oil	C16 - C22
Fuel Oil & Asphalt	greater than C22

The first thing a refinery does is separate hydrocarbon molecules by their size



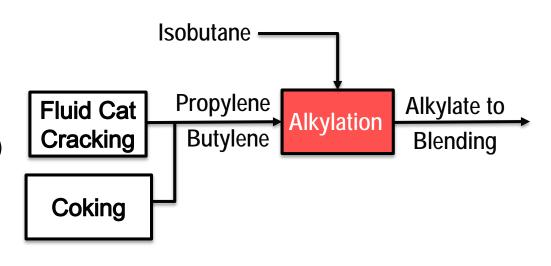
Impact of an HF Ban on Southern California Transportation Fuels Supply, June 23, 2017

### Alkylation is an essential refinery process...

#### Stillwater Associates LLC

...that converts low valued propylene and butylene from catalytic cracking and coking into a high octane, clean gasoline blending component

The process combines isobutane with the mixture of propylene and butylene (commonly referred to as olefins) in the presence of a strong acid catalyst such as hydrofluoric or sulfuric acid to initiate the reaction





### Alkylate – The Essential California Gasoline Blend Stock

#### Stillwater Associates LLC

- 1. The table below shows the typical properties of various refinery produced gasoline blending components
- 2. The red numbers show the problematic properties of the various blending components for blending CARB gasoline
- 3. All alkylate blending properties exceed the specifications of CARB gasoline and its high octane make it indispensable for blending the other components to specification

						Noau		
	RVP	Sulfur	<b>Olefins</b>	Benzene	<b>Aromatics</b>	Octane	Distillation	on, deg F
Blending Component	psi	ppmw	vol%	vol%	Vol%	RdON	50%	90%
Butane	52.0	1	0.0	0.0	0.0	91.7		
Lt Gasoline (Treated)	8.3	1	0.1	0.5	0.5	77.0	118	156
Hvy Naphtha (Treated)	2.0	1	0.1	0.1	8.0	68.8	241	280
Reformate	2.5	1	0.0	1.5	57.2	89.5	272	337
Lt FCC Gasoline	7.0	15	18.0	1.0	23.0	87.0	203	305
Hvy FCC Gasoline	0.5	50	2.2	0.0	80.0	92.6	365	405
Alkylate	5.0	2	1.0	0.0	0.0	90.2	211	305
CaRBOB Reg.(Summer)	5.85	10	10	0.5	17	83.2	220	330
CaRBOB Prem. (Summer)	5.85	10	10	0.5	17	87.9	220	330

Source: Stillwater analysis

**™**TM

### Alkylation Capacity in the LA Basin

#### $\sim$

#### Stillwater Associates LLC

- 1. Total Alkylation capacity for the 6 major LA Basin refineries is 124 KB/SD
- Four refineries use sulfuric acid (H2SO4) alkylation technology totaling 78 KB/SD
- Two refineries utilize hydrofluoric acid (HF) alkylation technology totaling 46 KB/SD

#### SoCal Fuels Refinery Capacities(1)

0	1 #	Crude	Coker	FCC	Alklation	, KB/SD
Company	Location	KB/SD	KB/SD	KB/SD	H2SO4	HF
Chevron	El Segundo	290.0	74.7	73.8	32.2	
Torrance Refining	Torrance	157.8	53.0	87.8		24.2
Phillps 66	Wilmington	147.0	53.2	51.6	16.0	
Tesoro	Carson	276.0	67.1	102.5	17.0	
	Wilmington	107.0	42.0	35.0	12.5	
Valero	Wilmington	87.0	28.8	56.3		22.0

<sup>(1)</sup> Excludes Valero (Wilmington) and Lunday Thagard (South Gate) asphalt refineries.

Source: Stillwater analysis, EIA 2016 Refinery Capacity Survey data



### Agenda

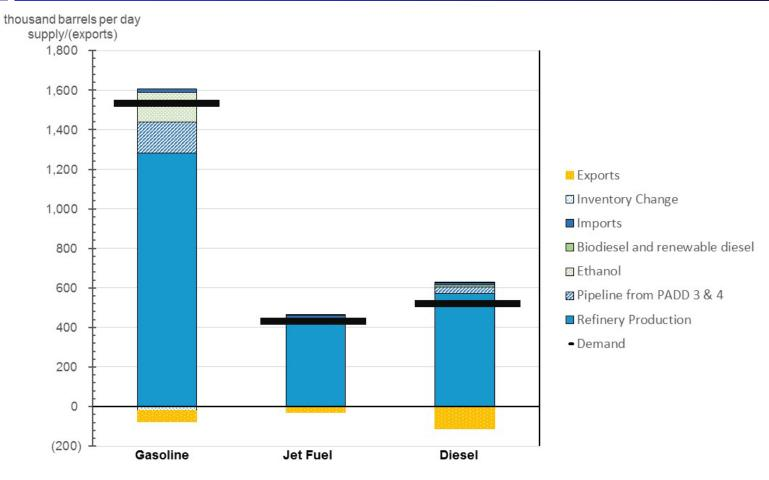
#### $\sim$

- 1. Key Points
- 2. Regional supply and demand overview
- 3. Why is alkylation important?
- 4. Base year supply/demand balances
- 5. Replacement of current HF Alkylation units
- 6. Modified operations without alkylation
- 7. Shutdown of impacted refineries
- 8. Summary

### PADD 5 supply/demand in 2014 was "stable"

#### $\sim$

#### Stillwater Associates LLC

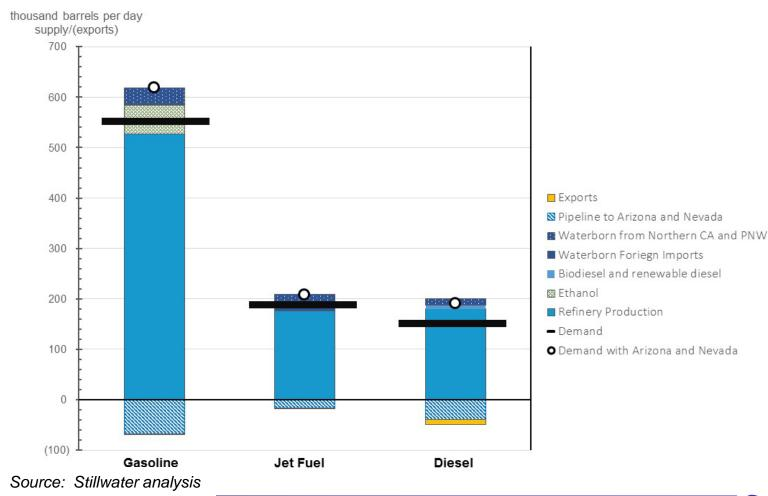


Source: Stillwater analysis, EIA data



### SoCal supply/demand in 2014 was also "stable"





### Agenda

#### $\sim$

- 1. Key Points
- 2. Regional supply and demand overview
- 3. Why is alkylation important?
- 4. Base year supply/demand balances
- 5. Replacement of current HF Alkylation units
- 6. Modified operations without alkylation
- 7. Shutdown of impacted refineries
- 8. Summary

### Hydrofluoric (HF) Alkylation Replacement Overview

- 1. Estimated cost to replace the two HF alkylation units with Sulfuric Acid alkylation and on-site acid regeneration facilities is in the range of \$1.8 billion <sup>(1)</sup> for both refineries
- 2. Replacement with Sulfuric Acid alkylation would have little effect on the overall SoCal supply and demand balance
- 3. Refiners would see somewhat higher operating costs
- 4. With other capital intensive environmental mandates on the horizon, such as NOx shave and various GHG reduction initiatives, it is unlikely that the impacted refiners would opt to make an investment of this size



### Agenda



- 1. Key Points
- 2. Regional supply and demand overview
- 3. Why is alkylation important?
- 4. Base year supply/demand balances
- 5. Replacement of current HF Alkylation units
- 6. Modified operations without alkylation
- 7. Shutdown of impacted refineries
- 8. Summary

### Refinery Operation Without Alkylation

- Alkylation feedstock would have to be removed from the impacted refinery by truck or rail and sent to other markets, most likely the US Gulf Coast
- Truck and rail volume out of the refineries is limited, so production of feedstocks must be reduced down to the loading capacity
- 3. FCC throughput reductions to minimum sustainable rates would be necessary to accomplish this
- 4. Lower crude runs and reduced FCC feedstock purchases are needed to operate at minimum FCC rates
- Imported alkylate would be needed to facilitate blending the remaining refinery produced gasoline stocks to California grade specifications



### Refinery input would be reduced by 27% with alky shutdowns



#### Stillwater Associates LLC

- Impacted refineries would be limited by Alky Feed loading capacity
- 2. Modified operation reflects 21 KBD of Alky Feed outhauls
- 3. Finished gasoline production will be 55 KBD lower, assuming 16 KBD of alkylate can be imported
- 4. Jet fuel and diesel production will be 6 KB/D and 15 KBD lower, respectively

		Alky	Net
Thousand Barrels /Day	Base	Shutdown	Change
Refinery Input		-	
Crude - Domestic	140	140	0
Crude - Foreign	60	10	(50)
Imported FCC Feed	32	13	(19)
Imported Alkylate	1	17	16
LPG/Other	17	3	(14)
Total Input	250	183	(67)
Refinery Production			
Alky Feed	0	21	21
Gasoline	153	98	(55)
Jet Fuel	26	20	(6)
Diesel	46	31	(15)
LPG/Other	12	6	(6)
<b>Total Liquid Products</b>	237	176	(61)
Memo: Total G+J+D	225	149	(76)
Key Unit Rates			
Coker	51	38	(13)
HDC	20	17	(3)
FCC	126	71	(55)
Alky	39	0	(39)

Source: Stillwater analysis

# Alky shut down would adversely affect refinery viability...

- 1. Two major economic impacts for shutting down the alkylation units come from reduced utilization of the refineries and loss of alkylation upgrading capability
- 2. Refinery crude runs are reduced while refinery fixed operating costs (personnel, maintenance, insurance, etc.) remain relatively unchanged, resulting in lost gross margin
- 3. The alkylation unit is extremely valuable to the refinery as it converts low value alkylation feedstock into high value, clean gasoline blending component required to make CARB gasoline

### Agenda

#### $\sim$

- 1. Key Points
- 2. Regional supply and demand overview
- 3. Why is alkylation important?
- 4. Base year supply/demand balances
- 5. Replacement of current HF Alkylation units
- 6. Modified operations without alkylation
- 7. Shutdown of impacted refineries
- 8. Summary

### If the impacted refineries shut down:

- Prices in SoCal have to increase to incentivize foreign and USGC refiners to produce and dedicate product for the California market
- 2. Availability of domestic and foreign sourced CARB gasoline to replace all of the lost production is uncertain
- 3. Limited SoCal logistics infrastructure for importing the products could result in routine system-wide supply disruptions
- 4. Increase in the concentration of suppliers to the SoCal market as gasoline refiners are reduced from five to three
- 5. NoCal refineries may not be able to respond if their potential expansion is limited by proposed regulation from BAAQMD



### Refinery shutdowns would result in lost production...

#### Stillwater Associates LLC

- Loss of 225 KBD of G+D production represents about 25% of regional demand
- Finished gasoline production will be 153 KBD lower and require foreign imports
- 3. Jet fuel production will be 26 KBD lower and require foreign imports
- Diesel production will be
   KBD lower and require some foreign imports
- Estimate 140 KBD of domestic crude production will need to find a new home

		Refinery	Net
Thousand Barrels /Day	Base	Shutdown	Change
Refinery Input			
Crude - Domestic	140	0	(140)
Crude - Foreign	60	0	(60)
Imported FCC Feed	32	0	(32)
Imported Alkylate	1	0	(1)
LPG/Other	17	0	(17)
Total Input	250	0	(250)
Refinery Production			
Alky Feed	0	0	0
Gasoline	153	0	(153)
Jet Fuel	26	0	(26)
Diesel	46	0	(46)
LPG/Other	12	0	(12)
Total Liquid Products	237	0	(237)
Memo: Total G+J+D	225	0	(225)

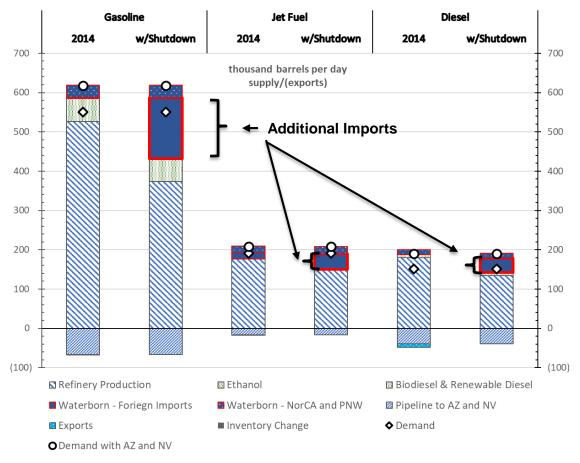
Source: Stillwater analysis



### Foreign imports of gasoline, jet fuel and diesel will increase



#### Stillwater Associates LLC



Source: Stillwater analysis



### Marine traffic in Greater LA will increase

- There are 13 liquid bulk marine facilities in the Port of Los Angeles (POLA), Port of Long Beach (POLB) and Chevron El Segundo, but only 8 that handle clean products
- 2. These terminals have 14 berths where vessels can be moored for unloading gasoline, jet fuel and diesel
- 3. Chevron and Tesoro facilities have the only deep water berths that allow vessel sizes greater than 80,000 DWT
- 4. The remaining terminals are generally limited to small long range (LR1) tankers less than 80,000 DWT. However, most vessel calls at these terminals are medium range (MR) sized tankers in the range of 25-50,000 DWT, ocean-going tug barges up to 180 KB capacity, and local harbor barges making small deliveries
- Approximately 2/3 of the shore tank capacity in POLA and POLB harbors is owned by four refiners (Phillips 66, Valero, Torrance Refining Co., and Tesoro)

### Imports would be manageable through POLA/POLB

#### $\sim$

#### Stillwater Associates LLC

- The Torrance Refining Co. and Valero terminal facilities remain in operation and investments are made to connect them into the pipeline distribution system. Assuming berth utilization rates in the mid-30%, these two facilities could handle approximately 50% of the required imports if properly configured
- The Shell terminal facilities are assumed to handle approximately 30% of the imports and the remaining 20% distributed between the Phillips 66 and Tesoro facilities
- Kinder Morgan current marine volumes are assumed to be routed through the ChemOil berth facilities. The Kinder Morgan terminal facilities are due to be shutdown and remediated in the future

Projected	Chevron	Kinder Morgan	Phillips 66	Nustar Energy	Valero	Shell Oil	Vopak Terminal	TORC	Chemoil	Petro Diamond	Tesoro T78	Tesoro T84	Tesoro T121
Cargo Volume, KBbl	S												
Gasoline	2,102	0	8,794	0	6,570	25,433	0	16,425	2,723	32	9,367	964	0
Jet Fuel	1,237	0	0	0	0	12,046	2,493	0	3,988	0	1,420	0	0
Diesel	1,644	0	2,339	0	10,950	393	395	5,840	1,398	0	2,653	645	0
Other Clean	1,235	0	209	240	0	0	285	0	350	0	614	306	0
Dirty	9,502	0	3,964	859	0	0	20,162	0	17,792	0	6,649	5,239	0
Crude	57,577	0	0	0	0	0	192	0	0	0	4,398	22,463	104,521
Tanker Calls	220	0	31	3	19	13	75	0	122	0	94	116	206
Barge Calls	26	0	172	17	61	55	819	0	675	1	76	79	0
Total Vessel Calls	246	0	203	20	80	68	894	0	797	1	170	195	206
Berth Utilization	34%	S/D	24%	4%	31%	33%	88%	36%	85%	0%	16%	19%	46%

Source: Stillwater analysis. State Lands Commission data



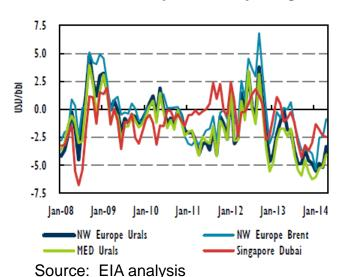
### Product supply for California will shift offshore...

#### $\sim$

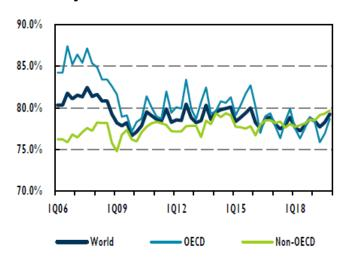
#### Stillwater Associates LLC

- 1. California refineries are cleaner and more efficient than refineries around the world. They have been specifically designed to make California products
- Roughly 300 KBD of additional crude runs will be required elsewhere in the world to replace the products lost from the shutdown of the two refineries- the barrels of crude run will be refined in a much less efficient mode to produce CA-grade products, and then transported half way around to world to the CA market
- 3. CA spot product prices will increase considerably

#### Benchmark Simple Refinery Margins



#### Refinery Utilization



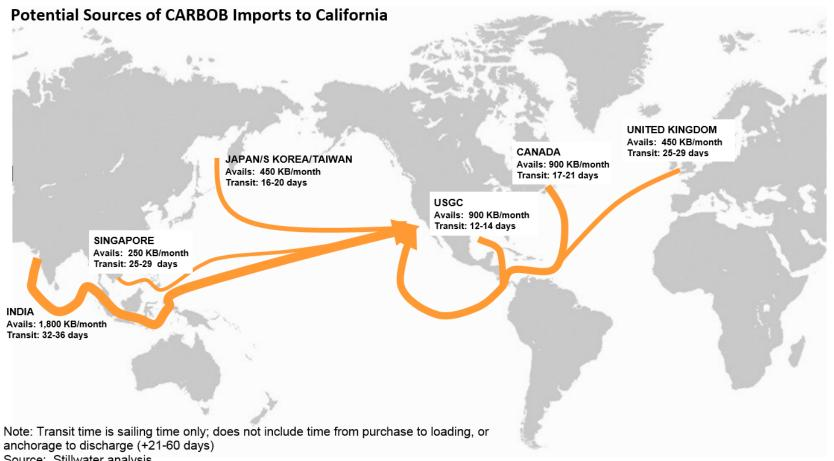
ouroc. Envanarysis



### And supply lines will be extremely long...



Stillwater Associates LLC



Source: Stillwater analysis

Source: Stillwater analysis



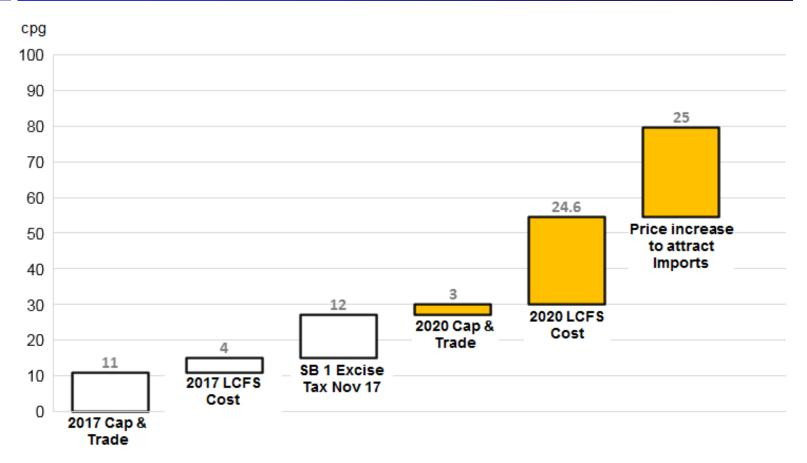
### The California consumer will pay the price...

- If reinvestment or operation without alkylation are not economically viable options, then impacted refineries are more likely to cease operations should HF use be banned
- 2. The considerable loss in gasoline, jet fuel, and diesel supply in PADD V would shift the market from excess production to a shortfall, especially in gasoline
- 3. The resulting effect on spot, wholesale, and retail gasoline sales in California would conservatively increase gasoline prices by 25 cents per gallon (cpg)
- 4. We estimate that other environmental mandates, like LCFS and Cap & Trade, would cost California consumers an additional 28 cpg in 2020

### Retail gasoline prices will increase in the future



Stillwater Associates LLC



Source: Stillwater analysis



### The risk of even higher prices...

Stillwater Associates LLC

Key factors potentially impacting SoCal gasoline pricing	with all current refineries	impacted refineries closed		
Global competition for products intensifies				
SoCal gasoline demand continues to increase	1			
Unplanned refinery outages	1	1	1	hi p
Planned refinery shutdowns		1		
Delays and disruptions in cargo offloading		1		lo pı
Summer demand peak		1		
Increased concentration of suppliers in SoCal		1		

Source: Stillwater analysis



### Agenda

#### $\sim$

- 1. Key Points
- 2. Regional supply and demand overview
- 3. Why is alkylation important?
- 4. Base year supply/demand balances
- 5. Replacement of current HF Alkylation units
- 6. Modified operations without alkylation
- 7. Shutdown of impacted refineries
- 8. Summary

### Summary

- Alkylation is an important refining process. CARBOB cannot be produced by SoCal refineries without alkylate
- 2. Should HF be banned, it appears unlikely that impacted refiners would replace current process units, due to the high cost
- 3. The impacted refineries are unlikely to be viable without alkylation
- Should the impacted refineries cease operations, 25% of regional demand would have to be imported
- 5. With only three fuels refiners left in SoCal, the market will have less competition
- 6. Offshore refiners will produce the products and ship them half way around the world to the California market
- 7. As a result, average spot prices could rise 25 cpg or more, and ultimately the California consumer would pay the price







# **Stillwater Associates**

...experience runs deep

